

70-489^{Q&As}

Developing Microsoft SharePoint Server 2013 Advanced Solutions

Pass Microsoft 70-489 Exam with 100% Guarantee

Free Download Real Questions & Answers PDF and VCE file from:

https://www.pass4lead.com/70-489.html

100% Passing Guarantee 100% Money Back Assurance

Following Questions and Answers are all new published by Microsoft
Official Exam Center

- Instant Download After Purchase
- 100% Money Back Guarantee
- 365 Days Free Update
- 800,000+ Satisfied Customers



https://www.pass4lead.com/70-489.html 2022 Latest pass4lead 70-489 PDF and VCE dumps Download

QUESTION 1

You have a custom Web Part that retrieves data across multiple task lists.

Pages that contain the Web Part load slowly.

You need to ensure that pages load as quickly as possible.

Which methods should you use? (Each correct answer presents a complete solution. Choose all that apply.)

- A. CrossListQueryCache.GetSiteData(SPContext.Current.Site, siteUrl)
- B. CrossListQueryCache.GetSiteData(SPContext.Current.Site)
- C. Cache.Get(siteUrl)
- D. SPList.GetItems(spQuery)

Correct Answer: AC

A: GetSiteData method (SPSite, String)

Gets the cache data from the specified site and from the specified webUrl.

C: Cache.Get Method

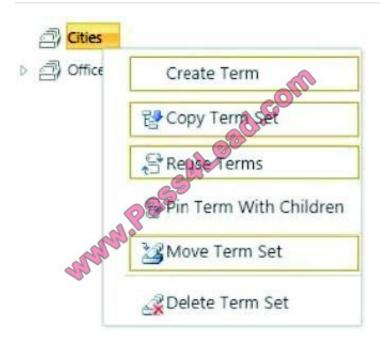
Retrieves the specified item from the Cache object.

QUESTION 2

You need to add the city of Dallas to the Cities term set.

On the Term Store Management Tool page, which option should you select? (To answer, select the appropriate option in the answer area.)

Hot Area:



Correct Answer:



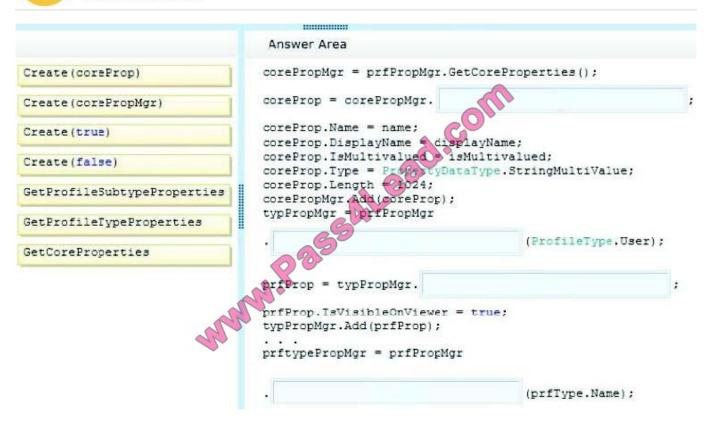
QUESTION 3

You need to add code to line MP22 to create the custom profile property.

How should you complete the relevant code? (To answer, drag the appropriate code segments to the correct locations in the answer area. Each code segment may be used once or not at all. You may need to drag the split bar between panes or scroll to view content.)

Select and Place:

2022 Latest pass4lead 70-489 PDF and VCE dumps Download



Correct Answer:

```
.....
                                      Answer Area
                                     corePropMgr = prfPropMgr.GetCoreProperties();
                                                                 Create (brue)
                                     coreProp = corePropMgr.
Create (corePropMgr)
                                     coreProp.Name = name;
                                     coreProp.DisplayName + displayName;
                                    coreProp.IsMultivalued isMultivalued;
coreProp.Type = Prop. tyDataType.StringMultiValue;
coreProp.Length 2024;
Create (false)
                                     corePropMgr ,Add (coreProp);
                                     typPropMgr = prfPropMgr
                                       GetProfileTypeProperties
                                                                             (ProfileType, User);
GetCoreProperties
                                     prfProp = typPropMgr. Create(coreProp)
                                     prfProp.IsVisibleOnViewer = true;
                                     typPropMgr.Add(prfProp);
                                     prftypePropMgr = prfPropMgr
                                      GetProfileSubtypeProperties
                                                                             (prfType.Name);
```

2022 Latest pass4lead 70-489 PDF and VCE dumps Download

QUESTION 4

You need to make updates when an agent saves information about a new office.

How should you complete the relevant code? (To answer, drag the appropriate code segment to the correct location or location in the answer area. Each code segment may be used once, more than once, or not at all. You may need to drag the split bar between panes or scroll to view content.)

Select and Place:



Correct Answer:

```
Answer Area
                                                          public void AddOffice(string newOffice)
                                                                 SPSite site = SPSixxt.Current.Site;
TaxonomySession texSession = new TaxonomySession(site);
                                                                 TermStore termStore = taxSession.TermStores[0];
SPNavigationNode newNavigationNode =
                                                                 Group termGroup = termStore.Groups["Navigation"];
new SPNavigationNode (newOffice, newOffice);
                                                                gationTermSet.GetAskesurvagetionTermSet.GetAskesurvagetionProvider");
SPNavigationNode baseNode =
site.RoctWeb.Navigation.Home;
baseNode.AddAsLast(newNavigationNode);
                                             1.23
                                                                 NavigationTerm navTerm =
                                                                  navTermSet.CreateTerm(newOffice,
                                                                  NavigationLinkType.FriendlyUrl, Guid.NewGuid());
                                                                 termStore.CommitAll();
SPNavigationNodeCollection quickLaunchNodes
site.RoctWeb.Navigation.QuickLaunch;
quickLaunchNodes.AddAsLast(newNavigationNode);
SPNavigationNode newNavigationNode =
new SPNavigationNode (newOffice, newOffice);
navTermSet.CreateTerm(newNavigationNode);
```

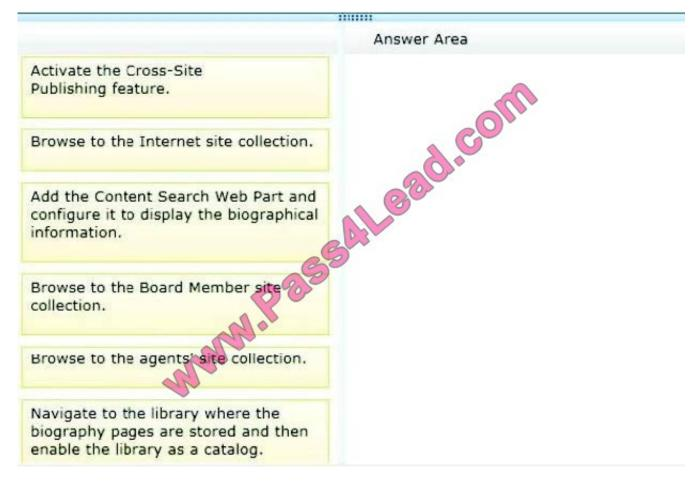
2022 Latest pass4lead 70-489 PDF and VCE dumps Download

QUESTION 5

You need to publish biographical information to the board member site collection.

Which five actions should you perform in sequence? (To answer, move the appropriate actions from the list of actions to the answer area and arrange them in the correct order.)

Select and Place:



Correct Answer:

2022 Latest pass4lead 70-489 PDF and VCE dumps Download

Answer Area

Browse to the Internet site collection.

Activate the Cross Site Publishing feature.

Navigate to the library where the begraphy pages are stored and then enable the library as a catalog.

Browse to the Board Member site collection.

Add the Content Search Web Part and configure it to display the biographical information.

Note:

* From scenario:

Site Collections and Content

The web application includes the following three site collections.

1/ Board Member Site Collection

The Board Member site collection is only accessible to the board members so that they can view private company information.

The Board Member site collection has the following requirements:

- -Only board members can log in to the site collection.
- -A page within the site collection must display a list of all the board members.
- -The website must be located at http://www.contoso.com/sites/board.
- 2/ Internet Site CollectionRequirements include:

Each member of the board must have a page that contains biographical information about that board member. The list of board members must be available in the Board Member site collection.

3/ Agent Site Collection



2022 Latest pass4lead 70-489 PDF and VCE dumps Download

- * Main steps: Create site collections for cross-site publishing (Box 1, box2) Activate the Cross-Site Collection Publishing feature Create and manage term sets for tagging content on authoring sites Create catalog content by using SharePoint lists
- (Box 3) Share a library or list as a catalog Make a term set available to other site collections

(Box 5) Configure search for cross-site publishing

* Before you can use cross-site collection publishing to reuse content across site collections, you have to activate the Cross-Site Collection Publishing feature on the authoring site collection.

To activate the Cross-Site Collection Publishing feature

- 1. Verify that the user account that performs this procedure is a site collection administrator on the authoring site collection.
- 2. On the top-level site of the authoring site collection, on the Settingsmenu, click Site Settings.
- 3. On the Site Settingspage, in the Site Collection Administration section, click Site collection features.
- 4. On the Site Collection Featurespage, next to Cross-Site Collection Publishing, click Activate.
- * Cross-site publishing is a new publishing method that lets you create and maintain content in one or more authoring site collections and publish this content in one or more publishing site collections by using Search Web Parts. Cross-site publishing complements the already existing publishing method, author-in-place, where you use a single site collection to author content and make it available to readers of your site.

Reference: Configure cross-site publishing in SharePoint Server 2013

70-489 PDF Dumps

70-489 VCE Dumps

70-489 Exam Questions



To Read the Whole Q&As, please purchase the Complete Version from Our website.

Try our product!

100% Guaranteed Success

100% Money Back Guarantee

365 Days Free Update

Instant Download After Purchase

24x7 Customer Support

Average 99.9% Success Rate

More than 800,000 Satisfied Customers Worldwide

Multi-Platform capabilities - Windows, Mac, Android, iPhone, iPod, iPad, Kindle

We provide exam PDF and VCE of Cisco, Microsoft, IBM, CompTIA, Oracle and other IT Certifications. You can view Vendor list of All Certification Exams offered:

https://www.pass4lead.com/allproducts

Need Help

Please provide as much detail as possible so we can best assist you. To update a previously submitted ticket:





Any charges made through this site will appear as Global Simulators Limited.

All trademarks are the property of their respective owners.

Copyright © pass4lead, All Rights Reserved.