



Analyzing and Visualizing Data with Microsoft Power BI

Pass Microsoft 70-778 Exam with 100% Guarantee

Free Download Real Questions & Answers **PDF** and **VCE** file from:

https://www.pass4lead.com/70-778.html

100% Passing Guarantee 100% Money Back Assurance

Following Questions and Answers are all new published by Microsoft Official Exam Center

Instant Download After Purchase

100% Money Back Guarantee

- 😳 365 Days Free Update
- 800,000+ Satisfied Customers





QUESTION 1

Note: This question is part of a series of questions that present the same scenario. Each question in the series contains a unique solution that might meet the stated goals. Some question sets might have more than one correct solution, while others might not have a correct solution.

After you answer a question in this section, you will NOT be able to return to it. As a result, these questions will not appear in the review screen.

You have a query for a table named Sales. Sales has a column named CustomerID. The Data Type of CustomerID is Whole Number.

You refresh the data and find several errors. You discover that new entries in the Sales table contain nonnumeric values.

You need to ensure that nonnumeric values in the CustomerID column are set to 0.

Solution: From Query Editor, open Advanced Editor and add the following query step.

#"Replaced Errors" - Table.ReplaceErrorValues(s"Changed Type", {{"CustomerID", 0}})

Does this meet the goal?

A. Yes

B. No

Correct Answer: B

QUESTION 2

Your organization has a Microsoft Office 365 subscription.

When the users attempt to access the Power BI Service, they receive the error message shown in the exhibit. (Click the Exhibit button.)





You need to ensure that all the users can access the Power BI service. What should you do first?

- A. From the Microsoft Azure Active Directory admin center, assign a Power BI (free) license to each user.
- B. From the Power BI Admin portal, modify the Tenant settings.
- C. From Microsoft Azure PowerShell, run the Set-MsolCompanySettings cmdlet.
- D. From the properties of each dashboard, modify the Share dashboard settings.

Correct Answer: C

You need to run the following cmdlet: Set-MsolCompanySettings - AllowAdHocSubscriptions \$true

QUESTION 3

You create a report in the Power BI service.

You plan to provide external users with access to the report in the blog post will be updated as the data is refreshed.

What should you do in the Power BI service?

- A. Publish the app workspace to the entire organization. In the blog post, use the URL of the workspace.
- B. Share the report. In the blog post, use the URL of the dashboard.
- C. Publish the report to the web. In the blog post, use the embed code URL.
- D. In the blog post, use the URL of the report.

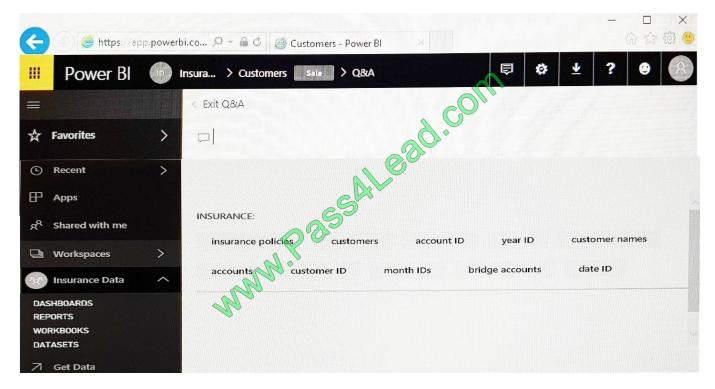
Correct Answer: C

References: https://docs.microsoft.com/en-us/power-bi/service-publish-to-web



QUESTION 4

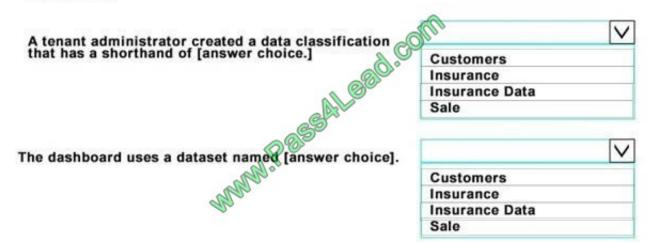
You open powerbi.com as shown in the following exhibit.



Use the drop-down menus to select the answer choice that completes each statement based on the information presented in the graphic. NOTE: Each correct selection is worth one point.

Hot Area:

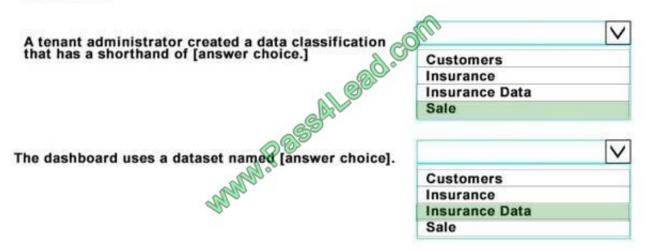
Answer Area



Correct Answer:



Answer Area



QUESTION 5

You are importing sales data from a Microsoft Excel file named Sales.xlsx into Power BI Desktop.

You need to create a bar chart showing the total sales amount by region.

When you create the bar chart, the regions appear as expected, but the sales amount value displays the count of sales amount instead of the sum of sales amount each region.

You need to modify the query to ensure that the data appears correctly.

What should you do?

A. Delete the query, import the data into Microsoft SQL Server, and then import the data from SQL Server.

B. In Query Editor, add a calculated column that totals the sales amount column.

C. Change the Data Type of sales amount column to Numeric.

D. Refresh the data model.

Correct Answer: B

70-778 PDF Dumps

70-778 VCE Dumps

70-778 Practice Test



To Read the Whole Q&As, please purchase the Complete Version from Our website.

Try our product !

100% Guaranteed Success
100% Money Back Guarantee
365 Days Free Update
Instant Download After Purchase
24x7 Customer Support
Average 99.9% Success Rate
More than 800,000 Satisfied Customers Worldwide
Multi-Platform capabilities - Windows, Mac, Android, iPhone, iPod, iPad, Kindle

We provide exam PDF and VCE of Cisco, Microsoft, IBM, CompTIA, Oracle and other IT Certifications. You can view Vendor list of All Certification Exams offered:

https://www.pass4lead.com/allproducts

Need Help

Please provide as much detail as possible so we can best assist you. To update a previously submitted ticket:



One Year Free Update



Free update is available within One Year after your purchase. After One Year, you will get 50% discounts for updating. And we are proud to boast a 24/7 efficient Customer Support system via Email.



Money Back Guarantee To ensure that you are spending on quality products, we provide 100% money back guarantee for <u>30 days</u>

from the date of purchase

Security & Privacy

We respect customer privacy. We use McAfee's security service to provide you with utmost security for your personal information & peace of mind.

Any charges made through this site will appear as Global Simulators Limited. All trademarks are the property of their respective owners. Copyright © pass4lead, All Rights Reserved.