



Introduction to Programming Using HTML and CSS

Pass Microsoft 98-383 Exam with 100% Guarantee

Free Download Real Questions & Answers **PDF** and **VCE** file from:

https://www.pass2lead.com/98-383.html

100% Passing Guarantee 100% Money Back Assurance

Following Questions and Answers are all new published by Microsoft Official Exam Center

Instant Download After Purchase

100% Money Back Guarantee

- 😳 365 Days Free Update
- 800,000+ Satisfied Customers





QUESTION 1

HOTSPOT

For each of the following statements, select Yes if the statement is true. Otherwise, select No. NOTE: Each correct selection is worth one point.

Hot Area:

Answer Area

	Yes	No
Line 03 will display next to Line 01.	0	0
The image will display beneath the text on Line 03.	0	0
Lines 05 and 06 display beneath the image.	0	0
Correct Answer:		
Answer Area	Yes	No
Line 03 will display next to Line 01.	0	0
The image will display beneath the text on Line 03.	0	0
Lines 05 and 06 display beneath the image.	0	0

You are creating an About Us webpage for Northwind Traders. You want to complete the CSS rule set to display the paragraph as shown in the following example:

About Us		
Northwind Traders is a specially foods import-export company. We import the finest focds from around the world		

QUESTION 2



HOTSPOT

You are creating a website for a florist.

The home page contains images of different types of flowers. When the user clicks on a flower, another webpage will load that displays flowers of that type sold by the florist.

The link for carnations must meet the following requirements:

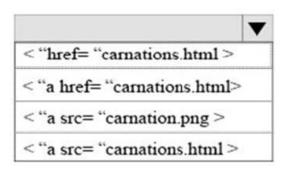
The image carnation.png must be displayed.

When the image is clicked, the page carnations.html must load.

How should you complete the markup? To answer, select the appropriate markup segments in the answer area.

Hot Area:

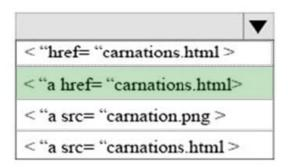
Answer Area

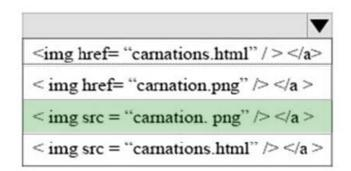


		▼
<img href="</td"/> <td>"carnations.htm</td> <td>nl"/></td>	"carnations.htm	nl"/>
< img href=	= "carnation.png	" />
< img src =	"carnation. png	g"/>
< img src =	"carnations.htm	nl**/>

Correct Answer:

Answer Area





References: https://www.w3schools.com/html/html_links.asp

QUESTION 3



HOTSPOT

You are creating an HTML document that contains an essay with two sections.

You need to make it easy for the user to navigate from the top of the document to section 1.

How should you complete the markup? To answer, select the appropriate markup segments in the answer area.

NOTE: Each correct selection is worth one point.

Hot Area:

Answer Area

The markup defining the page should be:

Section 2 Section 2 Section 2 Section 2 Section 2

The markup defining the anchor for section 2 should be:

<a< th=""><th>href= "#Section2" >Section 2</th></a<>	href= "#Section2" >Section 2
<a< td=""><td>id= "Section2" >Section 2</td></a<>	id= "Section2" >Section 2
<a< td=""><td>href= "Section2" >Section 2</td></a<>	href= "Section2" >Section 2
<a< td=""><td>target= "#Section2">Section 2</td></a<>	target= "#Section2">Section 2
<a< td=""><td>target= "#" >Section 2</td></a<>	target= "#" >Section 2

Correct Answer:

Answer Area

The markup defining the page should be:

<a href="</th"><th>"#Section2" >Section 2</th>	"#Section2" >Section 2
<a id="?</td><td>Section2">Section 2	
<a href="</td"><td>"Section2" >Section 2</td>	"Section2" >Section 2
<a target<="" td=""><td>= "#Section2">Section 2</td>	= "#Section2">Section 2
<a target<="" td=""><td>= "#" >Section 2</td>	= "#" >Section 2

The markup defining the anchor for section 2 should be:

<a< th=""><th>href= "#Section2" >Section 2</th></a<>	href= "#Section2" >Section 2
<a< td=""><td>id= "Section2" >Section 2</td></a<>	id= "Section2" >Section 2
<a< td=""><td>href= "Section2" >Section 2</td></a<>	href= "Section2" >Section 2
<a< td=""><td>target= "#Section2">Section 2</td></a<>	target= "#Section2">Section 2
<a< td=""><td>target= "#" >Section 2</td></a<>	target= "#" >Section 2

References: https://www.w3schools.com/tags/tag_a.asp

QUESTION 4

V

V

V

V



DRAG DROP

You are designing a website that displays graphics.


You need to determine whether to use img, svg, or canvas elements.

When should you use each element? To answer, drag the appropriate element from the column on the left to its use on the right.

Each element may be used once, more than once, or not at all.

Select and Place:

EI	em	ner	nts
_	CII		113



Answer area

To display a bitmap that is located on a remote server.

To draw a pixel-based image by using JavaScript.

To draw a vector-based image by using XML.

Correct Answer:

Elements



Answer area

To display a bitmap that is located on a remote server.	img
To draw a pixel-based image by using JavaScript.	canvas
To draw a vector-based image by using XML.	svg

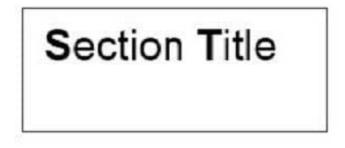
References: https://www.w3schools.com/tags/default.asp

QUESTION 5



DRAG DROP

You are defining CSS classes to style text in your HTML document. You need to format section titles to look like the following example:



Which CSS attributes should you use to define each setting? To answer, drag the appropriate attribute from the column on the left to its setting on the right. Each attribute may be used once, more than once, or not at all.

Select and Place:

Attributes

font-family	font-size	font-style	Arial	
font-weight	font-variant		100	
			italic	
			large	

Correct Answer:

Attributes

Answer area

Answer area

	Arial	font-family
font-variant	100	font-weight
	italic	font-style
	large	font-size

References: https://www.w3schools.com/css/css_font.asp

98-383 Practice Test

98-383 Study Guide

98-383 Braindumps